

Journal of Research in Science, Mathematics and Technology Education

Volume 1, Issue 1, 63 - 89

ISSN: 2577-6789

http://www.estej.com/

Evaluation of Multimedia Assisted Applications Designed According to 7e Learning Model on Student Opinions*

Hakan Saraç¹

Ministry of National Education, Turkey

Ali Rıza Şekerci

Dumlupinar University, Turkey

Received: October 16, 2017 • Accepted: November 21, 2107

Abstract: The aim of this study is to indicate students' views about a research which is oriented towards the phases of 7E learning model and multimedia supported practices in teaching of some concepts. The research was applied to 5th grade students who are educated in state school bound to National Education Ministry in the fall semester during the years 2014-2015. In the research, the unit "The Change of Matter" is taught with the help of multimedia supported practices according to 7E learning model. The research is qualitative approach and case study have been applied to this study. As a data collection tool, "Multimedia supported practices' Process Evaluation Form" which consists of open-ended questions is used. Content analysis is utilized while analyzing the data obtained from the result of multimedia supported practices' Process Evaluation Form. At the end of the research, it is revealed that information and communication technology ought to be used more and course materials which are designed so as to appeal more sense organs are important in Science teaching. Moreover, it is pointed out that the phases of 7E learning model frequently arouse curiosity among students. Encouraging students to study in groups makes many beneficial contributions to the communication among students as well as sparking them towards Science course through relating the past knowledge of the students with their daily life.

Keywords: 7E learning model; Information and communication technology; Multimedia; Science teaching.

To cite this article: Sarac, H., & Sekerci, A. R. (2018). Evaluation of Multimedia Assisted Applications Designed According to 7e Learning Model on Student Opinions. *Journal of Research in Science, Mathematics and Technology Education*, 1(1), 63-89. doi: 10.31756/jrsmte.114

Introduction

In the age we live, education and teaching provided with traditional methods and tools have left education and teaching with multimedia applications realized using information-communication technologies. Information and communication technologies are used as tools to communicate with other people and bring products to the market, without expressing the thoughts of the learning-teaching

¹ Corresponding author: Hakan Saraç

Email: <u>hknsrcmv@gmail.com</u>

^{*} This article, has been presented as an oral statement in the 15th International Primary Teacher Education Symposium (USOS), which took place between 11-14 May-2016, and was prepared by using the author's doctoral work.

individuals (Banerjee, Cole, Duflo and Linden, 2007). It is a system that collects under one roof multimedia applications, video-film, photo-picture, computer animations and simulations, audio files, hardware and programs required to combine computer-based digital information and programs (Alessi and Trollip, 2001).

The advantages provided by students and teachers in using multimedia-supported applications, which are products of information and communication technologies in educational environments, are expressed by many researchers (Song and Kang, 2012). The use of technology in the constructivist learning approach requires that students be in a position to support their thinking processes, not in the traditional way of conveying information, alleviating teacher role and focusing on teaching (Karaagaclı and Mahiroglu, 2005). Research has shown that science teaching can be learned from formal sources and at the same time it can enhance the learning quality of learners through teachers who plan their lessons using informal sources such as written, visual media, television programs, animations, simulations, video-films. Therefore, audiovisual tools and equipment are effective in science teaching (Diogo, António and Nilza, 2011; Tlhoaele, Hofman, Winnips and Beetsma, 2015).

In science class, the use of multimedia-supported applications has positively affected science teaching, the lessons have become more enjoyable, fun, and the knowledge learned using technological materials has become more conceivable (Albert, 2012; Arıkan, 2003; Ayvacı, Abdüsselam and Abdüsselam, 2012; Chang, 2007; Minaslı, 2009; Perkins, Moore, Podolefsky, Lancaster and Denison, 2011; Turkan, 2010). It is observed that using animation, simulation and video-films in science lessons affects science teaching, and students have contributed positively to the topics and concepts of the unit. These contributions can be expressed as academic achievement in the field of learning products, the attitude to the course and the development of scientific process skills (Akcay, Tuysuz and Feyzioglu, 2003; Akpınar and Ergin, 2005; Buyukkara, 2011; Copur ve Mogol, 2012; Ersahan, 2007; Gregorius, Santos, Dano and Gutierrez, 2010; Kaman, 2012; Karaduman, 2008; Kocak and Onen, 2012; Muri, 2011; Pektas, Celik, Katrancı and Kose, 2009; Popejoy, 2007).

Although the Scientific Curriculum revised by the Ministry of Education in 2013 does not point directly, it is based on the Constructivist learning approach. In order for the constructivist approach to be implemented in schools, teachers need to use a set of learning models that they can apply effectively and relatively easily (Ozmen, 2004). Different models such as 3E, 4E, 5E and 7E models are proposed for the use of constructivist learning approach in science teaching, which advocates that students make use of their previous experiences and preliminary knowledge to understand new situations. 7E learning model is an improved version of the 5E learning model (Bybee, 2003; Eisenkraft, 2003). Starting from 3E, each next cycle of the model is an expansion of the prior model. For instance, 7E cycle differs from the 5E in two ways. The engage phase in 5E is expanded into elicit and engage. Thus, more emphasis is placed on prior understanding and tacit knowledge that can be used as a basis for the learning to take place. Similarly, elaborate and evaluate phases are expanded into elaborate, evaluate and extend phases. "The addition of the extend phase to the elaborate phase is intended to explicitly remind teachers of the importance for students to practice the transfer of learning" (Eisenkraft, 2003). Finally, Eisenkraft proposed elicit, engage, explore, explain, elaborate, evaluate, and extend discrete elements for the 7E learning cycle and he said "research on how people learn and the incorporation of that research into lesson plans and curriculum development demands that the 5E model be expanded to a 7E model" (Eisenkraft, 2003). The primary aim of the 7E learning cycle is to highlight the increasing importance of provoking previous understandings and transferring the concepts to new contexts. In studies conducted with 3E, 4E, 5E and 7E models developed for the use of the constructivist approach in science teaching, it has been observed that the science lesson for students is more enjoyable, interesting and motivating and that students are positively developing their attitudes towards science lessons and that the learned information is effective in keeping in mind (Avcioglu, 2008; Balım, Türkoguz, Aydın and Evrekli, 2012; Bilgin, Coskun and Aktas, 2013; Boddy, Watson and Aubusson, 2003; Buyukkara, 2011; Cepni, San, Gokdere and Kucuk, 2001; Dasdemir, 2013; Degirmencay, 2010; Demirezen, 2010; Gurbuz, 2012; Hırca, Calık and Seven, 2011; Kali and Linn,

2008; Polyiem, Nuangchalerm and Wongchantra, 2011; Ozmen, 2004; Pradhan and Mody, 2009; Saglam, 2006; Sarac, 2015; Shaheen and Kayani, 2015; Yenice, 2014).

In the literature, they have taken the opinions of 26 high school students and the physics teachers applying through interviews in the study they conducted for using the 7E learning model. As a result of the study, the results of the 7E learning model showed that the students increased their interest towards the lesson (Palic Sadoglu and Akdeniz, 2015). Gurbuz conducted a semi-structured interview for the steps and implementation of the 7E learning model with six middle school students (Gurbuz, 2012). As a result of interviews with middle school students, it was found that they developed a positive attitude towards the science course, but found that the 7E learning model had negative opinions that the students were not enough at some stages during the implementation. In the literature, it is not found that there are multi-media supported applications and students' opinions in the context of the 7E learning model of fifth grade students in secondary school. Accordingly, it can be said that the study will be unique, multi-media supported applications in the field and 7E learning model will contribute to the lecture about the use of the phases together. Particularly, it is considered that the students whose opinions about using the 7E learning model with technological materials will contribute to the education process and that the analysis of the teachers' practical competences will contribute to the literature critically.

The aim of this study is to indicate students' views about a research which is oriented towards the phases of 7E learning model and multimedia supported practices in teaching of some concepts that belong to to the parts. For this purpose, an answer was searched in the question "*What are the opinions of the students about the multimedia assisted practices used in science teaching and the stages of the 7E learning model*?"

Method

Research has used phenomenology design from qualitative research designs. In case studies, it is generally aimed to reveal and interpret individual perceptions or perspectives related to a certain phenomenon (Creswell and Clark, 2011; Yıldırım and Simsek, 2011).

The Sample of the Study

The study group of the study consisted of 46 students (24 males and 22 females) who were educated in the fifth grade of a junior high school affiliated to the Ministry of National Education in Istanbul in 2014-2015 academic year. These students are studying in two different classes. Experimental practice was followed in both classes in the same way. These two classes were determined by a random sample method among 13 classes at the 5th grade level in school. These two classes were determined by a random sample, it is assumed that each individual in the state has the same chance of being selected (Teddlie and Yu, 2013). Participants are between the ages of 10 and 11 and the necessary permission has been obtained from the Provincial Directorate of National Education for the implementation of the process evaluation form. The 7E learning model is explained in detail to the relevant Science Teaching teacher before the application and to all the students in both classes. In the implementation process, the multimedia-supported material that they would use at each stage of the 7E learning model was shown to the students and the course was taught together with the researcher and the Science Teacher.

Data Collection Tool

"7E Learning Model and Multimedia Assisted Applications Process Evaluation Form" consisting of six open-ended questions is used in order to determine students' views on the use of technology in education and training, audiovisual and visual materials in education and training, multimedia supported applications and the steps and applications of 7E learning model and student opinions were taken in writing. The questions on the form have been about the technology, audio and visual materials in education and training, multimedia supported practices and the steps of the 7E model. The prepared open-ended questions were examined by 3 field trainers specializing in science education and computer and instructional technologies and necessary adjustments were made in line with the recommendations of experts. According to this, since a question is not aimed at the purpose of the meaning, two questions are thought to cause unnecessary recurrence in one question and the question has been removed from the questionnaire form consisting of open-ended questions. Thus, the questionnaire consists of 6 questions.

Actions Processed

For the "*The Change of Matter*" unit in the study, the researchers prepared multimedia supported activities designed according to the 7E learning model. These activities have been applied to students in science class by a science teacher who has 12 years of experience and knows 7E learningmodel. The application is 5 weeks and it takes 20 lessons. "*The Change of Matter*" unit is about how to change the state of matter, melting, freezing, boiling, evaporation, coagulation, sublimation, ripening, distinguishing properties of matter, melting and freezing point, boiling point, heat and temperature and heat.

In the teaching process in practice, the sections and concepts of the unit related to the multihomed materials consisting of pictures, experimental activity drawings, computer simulations and animations, video-film shootings and presentation files are explained to the students in order to realize the stages of the 7E learning model. Afterwards, "*7E Learning Model and Multimedia Supported Applications Process Evaluation Form*" was given to the students and their opinions about the steps of multimedia application and 7E learning model were taken in writing from the students.

Analysis of Data

The content analysis method was used when analyzing the data obtained from the application of the form. The main purpose of content analysis is to reach concepts and associations that can explain collected data (Creswell and Clark, 2011). In the content analysis examination, they were coded separately by the first and third author in the field of educational researches. For the credibility of the codings, the formula of Reliability = Opinion Alliance / (Opinion Alliance + Opinion Separation) X 100 was applied on the coding made by both investigators (Miles and Huberman, 2002). The similarity percentage between the encodings made by the researchers was 85%. This ratio indicates that reliability is provided in terms of data analysis. The data generated according to the categorized categories in the coding were evaluated separately for each question and the closest meaningful expressions were identified and grouped and the same / similar response frequencies were calculated and tabulated. In addition, the written opinion forms received from each student are coded as S_1 , S_2 , S_3S44, S45 and S46.

Findings

In the form, the students were asked the first questionin in the classroom, "*Which technological tools and equipment do you use visually and audio visually?*" The answers of the students in writing to this question are shown in Figure 1.

During the education-training process, most students stated that they met with computers, projection equipment and experimental equipment. On the other hand, the students stated that they rarely met with the latest technological tools such as smart board and camera. 12 students stated that they did not answer the question asked or did not encounter any technological material. Some quotations from the students' expressions regarding the situations of encountering visual and auditory technological tools in the educational process are given below.

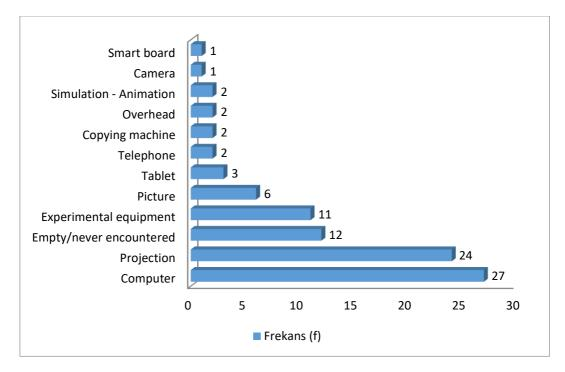


Figure 1. Visual and Auditory Technological Tools

 S_5 : "Up to this time, I have compared computer and projection. Exploring something on the computer and watching something on the project is fun and memorable."

 S_8 : "Our first teacher in the first class gave us training on the project. We understood better than the education we did with the book. It was very good for me."

 S_{11} : "I have not encountered any audiovisual and visual tools in the educational process until today."

In the second part of the questionnaire, students were asked "*How do you generally evaluate multimedia-supported applications designed for the Science and Matter's Change Unit?*" The answers given by students in writing to this question are shown in Figure 2.

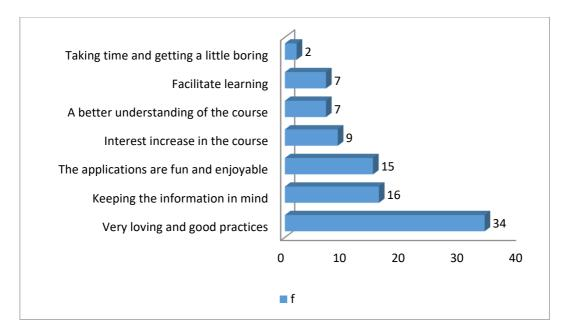


Figure 2. Evaluation of Designed Multimedia Supported Applications

Students expressed that they liked multimedia-supported applications designed for science exchange course and that they were good at applications and that they helped to make the information they learned better with the multimedia-supported applications, and they found the multimediasupported applications fun and enjoyable. On the other hand, two students stated that multimediasupported applications were a bit boring and took time. Some cites from the statements made by the students regarding the evaluation of multimedia-supported applications designed for the Matter's exchange unit are given below.

S₇: "I think it's a very good way of teaching for students. Lessons become fun and educational with the multimedia system."

 S_{26} : "I believe that the benefits of such applications are very much in us. Because we understand these things better with videos, pictures and animations, and he keeps better in our minds."

S₃₅: "I understand better with things like video, pictures and computer animations."

For the third question in the form, students were asked, "Do you think that the Multimedia Assisted Practices designed for the Science of Matter's Change Unit is beneficial to the students? How?" The answers given by students in writing to this question are shown in Figure 3. There were

two students who stated that there was no benefit for multimedia applications and a student who was partially injured.

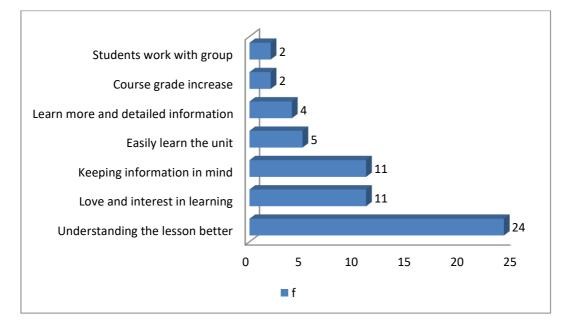


Figure 3. Benefits of Designed Multimedia Assisted Applications

As regards the benefits of multimedia-supported practices, they expressed a better understanding of the lesson, liked the lesson, increased their knowledge of the lesson, and that the learners had a better lasting mind. Below are some excerpts from the statements made by students about the benefits of multimedia-supported applications designed for the science unit course unit.

S₂: "Yes it was useful to me. School books were inadequate for lectures, but with this practice I understood better."

S₆: "Yes, it was worth it. I liked science lessons more. I got better at the science class when I got higher."

S₉: "Yes, there is. Thanks to them, I remember what I learned and I do not forget."

For the fourth question in the form, students were asked "*Do you want Multimedia Assisted Practices in other lessons?*" The answers given by students in writing to this question are shown in Figure 4.

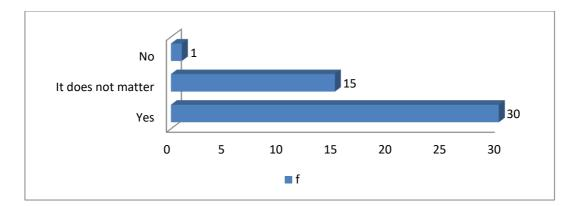


Figure 4. Demand for Multimedia Assisted Applications in Other Courses

30 of the students stated that they would like to apply multimedia-supported applications in other courses. A student does not want to apply multimedia applications in other courses. On the other hand, 15 students gave an unmistakable answer that means practicing or practicing. Some quote from the answers given in the other lessons to the multimedia-supported applications designed for the science course matter's exchange unit is given below.

S₁: "Yes"

S₁₅: "It does not matter"

S₄₂: "*No*"

The fifth question in the form was directed to students "*What are the positive or negative aspects of Multimedia Assisted Practices designed according to the 7E Learning Model?*" The positive responses of the students in writing to this question are shown in Figure 5.

While students demonstrate positive aspects of multimedia supported applications designed according to the 7E learning model; that they understood the lesson better, that the information learned was permanent, and that the lessons were more enjoyable.

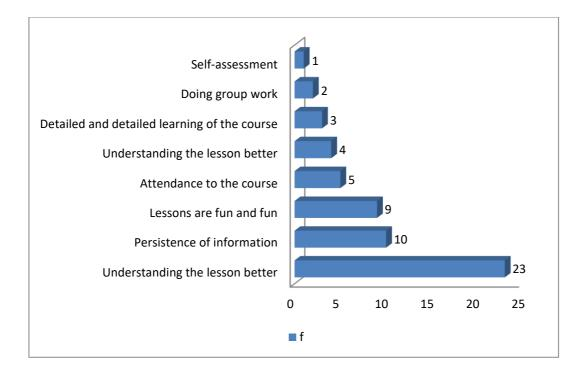


Figure 5. Positive Aspects of Designed Multimedia Assisted Applications

The negative responses of the students to the fifth question in writing are shown in Figure 6.

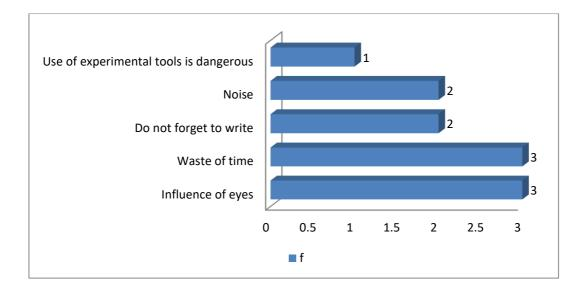


Figure 6. Negative Aspects of Designed Multimedia Assisted Applications

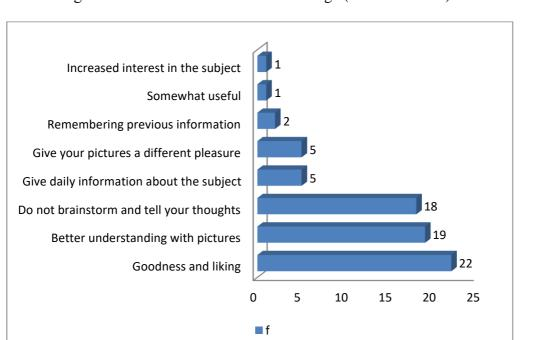
Students expressed the pain of their eyes most of the time when they pointed out the negative aspects of multimedia-supported practices, that they were a waste of time and that they forgot to write. Below are some excerpts from the statements made by the students regarding the positive or negative aspects of multimedia supported applications designed according to the 7E learning model.

S₁₃: "There are positive aspects. Multimedia supported applications helped to keep this in mind. But it was slowing down."

S₁₈: "I understand the positive aspects better. I interpret the pictures better. No negative."

S₄₄: "I'm afraid of the booze burning."

As a sixth in the form, students were asked "*Can you explain your thoughts on 7E Learning Models followed during Multimedia Assisted Practices?*" Students are required to respond individually to each stage in written form for evaluation. The results are shown in tables form.



• The thoughts of the students about the Elicit Stage (What we know) are shown in Figure 7.

Figure 7. Thinking of the students about the Elicit Stage.

Regarding the stage of Elicit; the students expressed that this phase is good, that they go to their likes, that they understand better what is shown in the pictures and brainstorm by sharing their thoughts about the pictures shown. Some cites from the statements made by the students about the elicit stage are given below.

 S_{16} : "I understand better with pictures. We make ideas as a group. Together we present our ideas. We are discussing what we understand from the pictures."

S₂₇: "I understand better by looking at pictures, expanding my interpretation."

S₃₈: "I remember seeing pictures beforehand."

• The thoughts of the students about the Engage Stage (We are curious) is shown in Figure 8.

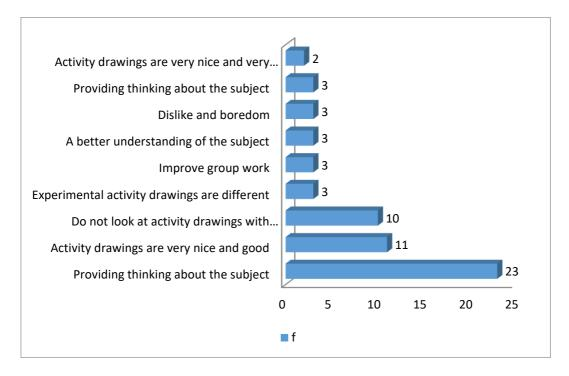


Figure 8. Thinking of the students about the Engage Stage.

Regarding the stage of Engage; the students stated that they mostly think about the topic by means of experimental activity drawings which are mostly hidden, and that they give excitement to the lesson, which is the excitement of the activity drawings that are hidden. Some quotes from students' expressions about the arousal phase are given below.

S₂₀: "I think, it's a delightful stage."

S₂₉: "We tried to figure out what the students did in the experimental activity drawings. I think it was very beautiful."

 S_{41} : "We were having fun while filling in the empty template in the experimental activity drawings. We were making comments."

• The thoughts of the students about the Explore Stage (Learning Story) are shown in Figure 9.

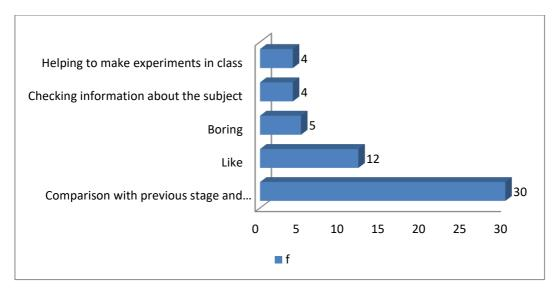


Figure 9. Thinking of the students about the Explore Stage.

Regarding the stage of Explore; the students stated that they generally compare the expressions with the previous stage through clear experimental experimental activity drawings, check our own writings and correct our mistakes. Some students stated that they were a bit bored at this stage. Some quotations from the students about the stage of explore are given below.

 S_{22} : "We compare our expressions with the expressions in the experimental activity drawings, and if we do, we better understand our faults and deficiencies."

 S_{33} : "When we received the answers in the drawings, we saw and corrected them."

S₄₀: "I did not make much use of the experimental activity drawings in this section."

• Students' thoughts about the Explain Stage (We are learning new information) are shown in Figure 10.

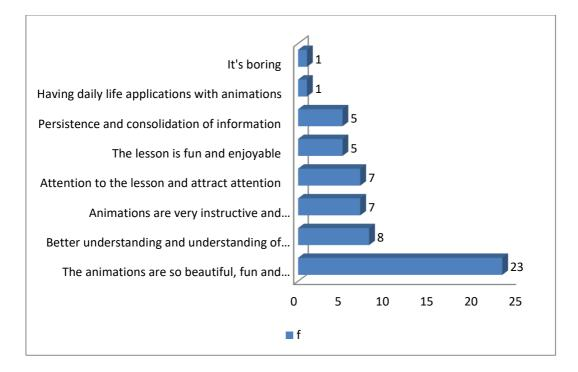


Figure 10. Thinking of the students about the Explain Stage.

Regarding the stage of Explain; students generally stated that computer animations and simulations shown are very exciting, very beautiful and funny, that they understand better what they are doing with these materials, and that computer animations and simulations are very instructive, informative, and interesting to the lesson. Some citations from the statements of the students about the explain stage are given below.

S₁₂: "I understand better when we learn what we do not know, from animations to videos, and from the teacher's explanation."

S₁₇: "It was my favorite part of multi-media supported applications."

 S_{37} : "I think, we've done more fun lessons with animations."

• The thoughts of the students about the Elaborate Stage (Learn More) are shown in Figure 11.

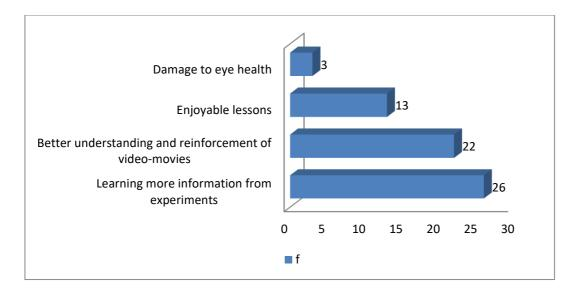


Figure 11. Thinking of the students about the Elaborate Stage.

Regarding the stage of Elaborate; in general, students have expressed that they learn more, understand and reinforce the subject, that video-films and lessons are fun, video-films are very beautiful, and they like them very much. Some of the statements from the students about the expansion phase are given below.

 S_{20} : "I like the videos and movies we watched about the subject very much. It was a very instructive step."

S₂₈: "It was so beautiful that we had more knowledge with the experiments."

 S_{39} : "I liked the videos we watched, the lesson was fun."

• The thoughts of the students about the Evaluate Stage (We check what we learn) are shown in Figure 12.

Regarding the stage of Evaluate; students generally stated that they carefully checked the questions displayed in the presentation file and that they checked their learning and that the different types of questions shown in the presentation file were very enjoyable, funny, instructive, informative and that they learned better and reinforced their knowledge. Below are some citations from the students' statements about the evaluate stage.

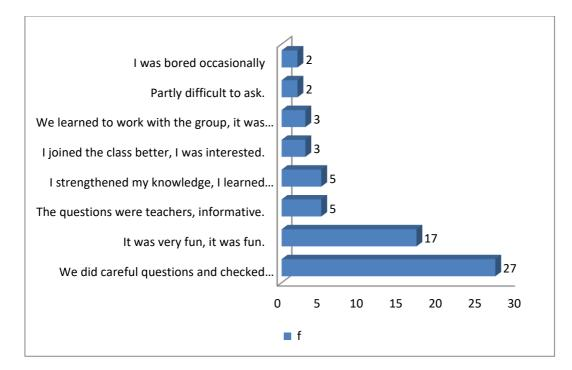


Figure 12. Thinking of the students about the Evaluate Stage.

S₃₁: "We remembered our inquiries with questions and checked our knowledge."

S₃₂: "We strengthened what we learned better."

 S_{43} : "With the group we solved the questions and checked what we learned."

The thoughts of the students about the Extend Stage (We Follow Daily Life) are shown in Figure

13.

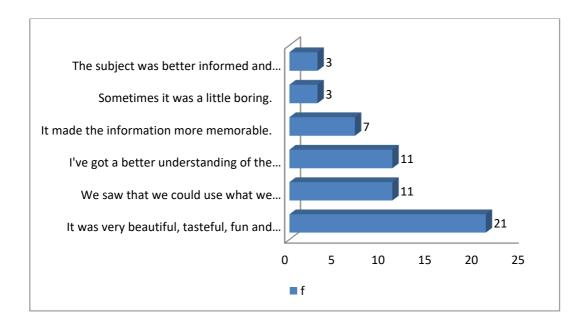


Figure 13. Thinking of the students about the Extend Stage.

Regarding the stage of Extend; in general, the students are very interested in the events in everyday life shown in the presentation file, that they are beautiful, fun and funny, that they use the information they learned in the science course in real life and they know how important the science course is and that the information learned through the examples and events shown in the presentation file have become more permanent in mind. Some abstracts from the students' statements about the extendstage are given below.

S₃₄: "We gave daily examples of daily life to the things we worked on. I really like. I understand that we use what we learn in daily life."

S₃₅: "We were learning daily science events."

S₄₆: "This stage enabled us to think more of what we learned by seeing it with everyday examples."

Results

In the study, students generally expressed that they liked multimedia supported applications very much, that they found fun and that the lessons learned were memorable. Accordingly, it can be said that using multimedia supported applications in science education affects science education positively, the lessons become more enjoyable and fun, and the learned information is more in this way. These results are similar to the results of the study conducted by Ozmen (2004). Ozmen emphasized that the use of video-films in science lessons affects science teaching and contributes positively to unit topics and concepts in terms of constructivist learning approach.

The result of using multimedia supported applications in science course has affected science teaching positively, the lessons have become more enjoyable and funny, and the knowledge learned using technological materials has been more in mind (Albert, 2012; Boddy, Watson and Aubusson, 2003; Chang, 2007; Minasli, 2009; Pradhan and Mody, 2009; Türkan, 2010). The use of animation, simulation and video-films in science lessons, the use of visual and auditory materials affects science teaching, and the topics and concepts of the unit contribute positively to the meaning (Akcay and etc.,

2003; Akpınar and Ergin, 2005; Arıkan, 2003; Ayvacı and etc., 2012; Buyukkara, 2011; Copur and Mogol, 2012; Ersahan, 2007; Gregorius and etc., 2010; Kaman, 2012; Karaduman, 2008; Muri, 2011; Pektaş and etc., 2009; Perkins and etc., 2011; Popejoy, 2007). The findings in this study are in harmony with each other.

The students expressed the view that the use of multimedia-supported applications in other courses, not only in the Science course, is necessary in the education and training process. Kali and Linn (2008) used visual activities in science and mathematics lessons to study the effects of visual activities on learning in the students, and stated that visual activities play an important role in supporting science learning. Accordingly, it is thought that the use of multimedia-supported applications is considered necessary in the education and training process not only in Science but also in other courses. Students expressed the loss of time as a negative aspect of the practice, they were uncomfortable in class, especially the eye sensation organ is very tired and they forgot to write. According to this result, it is similar to the results of Gurbuz (2013) and Saglam (2006) studies in the literature, which shows that noise is a noise in the classroom, in addition to the benefits of multimedia applications in science education. In addition, Cepni et al., (2001) stated that a qualitative teaching can be done by using the 7E learning model, but it is time consuming.

As a result of the research, it can be said that students learn to work with group through stages of 7E learning model, they actively participate in learning process through brainstorming, are encouraged to think, have an excitement about the lesson and interest towards the subject. In the literature, Palic Sadoglu and Akdeniz (2015) have taken the views of the high school students who applied on the 7E model in studying the use of the 7E learning model and have reached the result that the students have increased the interest towards the lecture. In a similar study, Gurbuz (2013) conducted semi-structured interviews with 6 middle school students and 7E learning models for their phases and implementation. As a result of the interviews with middle school students, it was found

that they developed a positive attitude towards the science lesson but they were negative about the fact that during the implementation of the 7E learning model some of the students were not enough.

It can also be expressed that students learn new information, that this information is memorable, that they have learned to reinforce the subject, they have adapted to everyday life, and that they have shown a positive attitude towards science. Kocak and Onen (2012) found that motivations of students increased positively when activities carried out by associating students with everyday life learners learned during their work. In addition, it is observed that multimedia supported applications designed according to the 7E learning model influenced science teaching and changed the attitude towards science (2014). In this case, it is revealed that the multimedia supported applications designed according to the 7E learning model used in teaching and learning affects the teaching-learning process positively. These findings in the literature are in harmony with the findings in this study.

In line with the results of this study, the following suggestions can be made to the researcher; the multimedia supported applications designed according to the 7E learning model, the course can be applied to other units of the Science and other courses. A "*teacher manual*" can be created by designing multimedia applications that enrich the use of audio and visual materials at each stage of the 7E learning model for Science Teaching curriculum within Teaching Technologies. Given that this study is conducted with 5th grade students in secondary school, it may be possible to investigate the effect of multimedia supported applications designed according to 7E learning model products at primary, secondary, and other classes, secondary and higher education levels. With the multimedia supported applications designed according to the 7E learning model, it is possible to study about the causes of the negativities against writing, time and classroom management that occur as a result of the course.

References

- Akcay, H., Tuysuz, C., & Feyzioglu, B. (2003). An example of computer-aided teaching science to impact on student achievement and attitudes: The mole concept and Avogadro constant. *The Turkish Online Journal of Educational Technology*, 2(2), 1303-1321.
- Akpınar, E.,& Ergin, O. (2005). The role of science teachers in the constructivist approach. *İlkögretim-Online*, *4*(2), 55-64.
- Albert, J. L. (2012). Using student-generated animations about water boiling to impact student understanding of the particulate nature of matter. NorthCarolina State University. ProQuest, UMI Dissertations Publishing(3520826).
- Alessi, S. M., & Trollip, S. R. (2001). *Multimedia for learning: Methods and developments*. Needham Heights, Massachusetts: Allyn and Bacon.
- Arıkan, F. (2003). *The effect on student achievement CSI method of teaching science lessons* (Unpublished Master Thesis). Gazi University Institute of Educational Science, Ankara.
- Avcioglu, O. (2008). Investigation of the effects of 7e model on success, in the subject of newton laws of second grade high school students' physics classes (Master Thesis). Gazi University, Ankara.
- Ayvacı, H. S., Abdusselam, Z., & Abdusselam, M. S. (2012). The effect of the animation cartoons supported science education: 6th grade strength explore topics instance. *Journal of Educational Research and Training*, 1(4), 2146-2169.
- Balım, A.G., Turkoguz, S., Aydın, G., & Evrekli, E. (2012). Of science and technology education
 "material and heat" 7e of the constructivist approach based on the model action plans. *Bartin University, Faculty of Education Journal*, 1(1).
- Banerjee, A., S. Cole, E. Duflo, & Linden, L. (2007). Remedying Education: Evidence from Two Randomized Experiments in India. *Quarterly Journal of Economics*, 122, 1235-1264.

- Bilgin, I., Coskun, H., & Aktas, I. (2013). The effect of 5e learning cycle on mental ability of elementary students. *Journal of Baltic Science Education*, *12*(5), 592-607.
- Boddy, N., Watson, K., & Aubusson, P. (2003). A trial of the five E's: A referent model for constructivist teaching and learning. *Research in Science Education*, *33*(1), 27-42.
- Buyukkara, S. (2011). 8th grade student achievement in science and technology courses audio unit of computer simulations and animations with education and its influence on attitudes, (Unpublished Master Thesis). Selcuk University Institute of Educational Science, Konya.
- Bybee, R.W. (2003). Achieving scientific literacy: From purposes to practices. Portsmouth, UK: Heinemann.
- Chang, H. Y. (2007). Multilevel-multifaceted approach toassessing the impact of technology-mediated modeling practice on student understanding of the particulate nature of matter. University of Michigan, ProQuest, UMIDissertations Publishing, (3276108).
- Cepni, S., San, H. M., Gokdere, M., & Kucuk, M. (2001). Examples of activities to the appropriate development of science 7e model structuring theory in mind in teaching. *Maltepe University at the beginning of the New Millennium Science Education Symposium in Turkey*, Istanbul.
- Copur, T., & Mogol, S. (2012). Students' opinions on the use of the collaborative approach in physical education. *Gazi Education Faculty Journal*, *32*(2), 251-266.
- Creswell, J.W., Plano Clark, V.L. (2011). *Designing and conducting mixedmethods research*. Los Angeles: Sage.
- Dasdemir, I. (2013). Animation of the students to use their academic success and retention of learned knowledge of the impact of science process skills. *Kastamonu Education Journal*, 21(4), 1287-1304.

- Degirmencay, S. A. (2010). Enriched 5e effects on conceptual change teaching model-based guidance materials: Heat diffusion and expansion(Unpublished Ph. D. Thesis). Karadeniz Teknik University, Trabzon.
- Demirezen, S. (2010). The effect of 7e model to students achievement, development of scientific process skills, conceptual achievement and retention levels in electrical circuits subject (Doctoral dissertation). Gazi University, Ankara.
- Diogo C, António M., & Nilza, C. (2011). Technology Enhanced Learning in Higher Education: Results from the design of a quality evaluation framework. *Procedia - Social and Behavioral Sciences*, 29, 893-902.
- Eisenkraft, A. (2003). Expanding the 5e model. The Science Teacher, 70(6), 56-59.
- Ersahan, O. (2007). Determination of effective teaching methods in science 6th class technology community gain the material and environmental gains in student learning area changes (Unpublished Master Thesis). Gazi University Institute of Educational Science, Ankara.
- Gregorius, R. M., Santos, R., Dano, J. B., & Gutierrez, J. J. (2010). Can animations effectively substitute for traditional teaching methods? *Chemistry Education Research and Practice*, 11(4), 253-261.
- Gurbuz, F. (2012). The effect of 7e learning model on academic achievements and retention of students in the unit of "electricity in our life" 6th grade science and technology course. (Doctoral dissertation). Ataturk University, Erzurum.
- Hırca, N., Calık, M., & Seven, S. (2011). 5e models for students with the conceptual change according to developed materials and physical impact on attitudes towards the course: "Work, power and energy" unit instance. *Journal of Turkish Science Education*, 8(1), 139-152.
- Kali, Y. & Linn, M. C. (2008). Designing effective visualizations for elementary school science. *Elementary School Journal*, 109(2), 181-198.

- Kaman, A. (2012). The video films made by students of science and technology impact on the course of success teaching (Master Thesis). The central thesis of Higher Education Institutions. (328898).
- Karaagaclı, M., & Mahiroglu, A. (2005). Evaluation of Constructivist teaching technology in terms of education. Gazi University Faculty of Industrial Arts Education Journal, 16, 47-63.
- Karaduman, B. (2008). Study Education 6th grade science and technology lesson "granular structure of matter" in the teaching of the unit, and based on computer-aided teaching methods, academic success and retention effec, (Unpublished Master Thesis). Cukurova University Institute of Social Science, Adana.
- Kocak, C., & Onen, A. S. (2012). Be evaluated in the context of daily living concept of chemistry topics. *Hacettepe University Faculty of Education Journal*, 42, 262-273.
- Miles, M.B., & Huberman A.M. (2002). *Qualitative Data Analysis: A Sourcebook of New Methods*. Newbury Park, CA: Sage
- Minaslı, E. (2009). Science and technology course material taught in the structure and properties of the unit and the success of the simulation model used, the effect of concept learning and remembering (Unpublished Master Thesis). Marmara University Institute of Educational Science, Istanbul.
- Muri, S. R. (2011). *Measuring the impact of multimedia on studentachievement in the area of science education*. Wingate University, ProQuest, UMIDissertations Publishing, (3486888).
- Ozmen, H. (2004). Some student misconceptions in chemistry: A literature review of chemical bonding. *Journal of Science Education and Technology*, *13*(2), 147-159.
- Palic Sadoglu, G., & Akdeniz, A. R. (2015). Modern Physics Teacher and Student Views on the Utilization of the 7e Learning Model of Instruction. *Ziya Gokalp Dicle University Faculty of Education Journal*, 25, 1-30.

- Pektas, H. M., Celik, H., Katrancı, M., & Köse, S. (2009). In teaching the 5th class in sound and lighting unit of the computer-aided teaching effect on student achievement. *Kastamonu Education Journal*, *17*(2), 649-658.
- Perkins, K., Moore, E., Podolefsky, N., Lancaster, K., & Denison, C. (2011). Physical science in secondary school grade phet simulation research based strategies for the use of the right. *Physics Education Research Conference*, 1413, 295-298.
- Polyiem, T., Nuangchalerm, P., & Wongchantra, P. (2011). Learning Achievement, Science Process Skills, and Moral Reasoning of Ninth Grade Students Leaned by 7e Learning Cycle and Socioscientific Issue-based Learning. *Australian Journal of Basic and Applied Sciences*, 5(10), 257-564.
- Popejoy, K. (2007). The impact of technology on teaching and learning in an elementary science classroom. The University of British Columbia, Canada. ProQuest, UMI Dissertations Publishing, (26775).
- Pradhan, H. C., & Mody, A. K. (2009). Constructivism applied to physics teaching for capacity building of undergraduate students. *University News*, 47(21), 4-10.
- Saglam, M. (2006). 5e activity to the development of light and sound unit and evaluation of *effectiveness*(Unpublished Ph. D. Thesis). Karadeniz Technical University, Institute of Science and Technology, Trapzon.
- Sarac, H. (2015). The effect of multimedia supported aplications designed according to 7e model on students' learning products at fifth grade science course " changing states of matter" unit.
 (Unpublished Ph. D. Thesis). Dumlupinar University Institute Of Educational Science, Kutahya.
- Shaheen, M. N. U. K., & Kayani, M. M. (2015). Improving Students' Achievement in Biology using
 7e Instructional Model: An Experimental Study. *Mediterranean Journal of Social Sciences*, 6(4),
 471.

- Song, H., & Kang, T. (2012). Evaluating the Impacts of CT Use: A Multi-Level Analysis with Hierarchical Linear Modeling. *Turkish Online Journal of Educational Technology - TOJET*, 11(4),132-140.
- Teddlie, C., & Yu, F. (2013). Mixed methods sampling a typology with examples. *Journal of mixed methods research*, 7(2).
- Tlhoaele, M., Hofman, A., Winnips, K., & Beetsma, Y. (2015). Exploring the relationship between factors that contribute to interactive engagement and academic performance. *Journal of Education and Training*, *2*(1), 61-80.
- Turkan, S. (2010). Grade 7 students' academic achievement in our life power unit to investigate the effect of animation on attitudes towards science and technology courses (Master Thesis). The central thesis of Higher Education Institutions. (277981).
- Yenice, E. (2014). The effect of 7e model of the constructivist approach to the success of students' about meiosis and mitosis division and permanence of their knowledge. (Master Thesis). The central thesis of Higher Education Institutions. (354519).
- Yıldırım, A., & Şimşek, H. (2011). Qualitative research methods in the social sciences. Ankara: Seckin Publishing.